Honeywell | Connected Industrial

Elster[®] EnCal 3000

BTU analyzer

Applications

- Fiscal Energy measurement
- Quantitative measurement of natural gas components
- Gas quality control measurement

Brief information

General

The Honeywell Elster® EnCal 3000 is a gas chromatograph specially designed for natural gas energy measurements. This state-of-the-art analyzer uses chromatography components based on the latest micro electro-mechanical systems (MEMS) and capillary column technique. This results in highly repeatable and accurate analysis results. The compact, explosion proof design includes the analytical hardware, stream selection and all required electronics for standalone operation.

The capillary column technology used in the EnCal 3000 has a superior performancecompared to the conventional used packed column technique. Optimum peak separation in combination with a very sensitive and linear TCD detector results in a system with a high accuracy over a large range of gases. Since the carrier gas pressure is electronically controlled ambient temperature changes have no influence on peak retention times. The design of the EnCal 3000 is such that the unit can be placed outdoors close to the sample point without the need of an expensive temperature controlled environment. Communication with the EnCal 3000 can be established using the TCP/IP connection and two Modbus ports.

The configuration of the EnCal 3000 is carried out with the help of the software package RGC 3000. This software package can be used to configure the (freely programmable) Modbus listing, the analyzer method, alarm settings, and all other available parameters in the analyzer. RGC 3000 is the only user interface to the EnCal 3000, which means a separate control unit is not required to operate the instrument or to change any configuration parameters. The TCP/IP connection offers a lot of communication possibilities, like networking capabilities. By using Modbus via TCP/IP multiple instruments such as flow computers can be connected to the EnCal 3000. Besides the RGC 3000 software package, the unit can be supplied with a powerful diagnostic software tool, which can be used to analyse the internally stored data. 35 days of data is stored in the EnCal's solid state memory in accordance with the API 21.1 standard. With the help of the "History log-ger" software, this data can be retrieved, presented and transferred to HTML based reports. The modular design of the EnCal 3000 enables the servicing





FEATURES & BENEFITS

Main Features

- C₆₊ within 3 minutes*
- C₉₊ within 5 minutes*
- Repeatability on BTU < 0.005 %
- Double block and bleed
- Stream select for 5 streams
- TCP/IP communication
- Data storage in accordance with
- API 21.1 standard
- IP 66 outdoor housing
- Calculations in accordance with
- ISO 6976, GPA 2172 or GOST 22667

** Detailed analysis up to n-C_8 (C_{6*}) respectively n-C_9 (C_{9*}) including all isomers and other hydrocarbons,no backflush

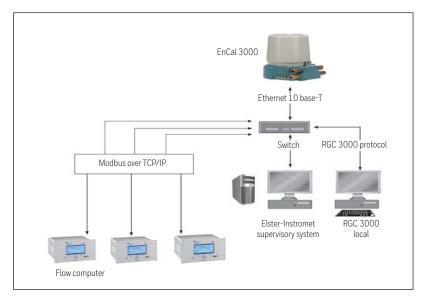
of the analyzer by non-specialist personnel and keeps instrument down-time very short. The use of the MEMS based components results in far lower consumption of utilities like the Helium carrier gas. All of this.

Configuration software

The main functions of the RGC 3000 configuration software are:

- Configuration of the analzser method and application
- Setting of alarms + limits
- Printing of chromatograms,
- configuration and analysis results
- Performing manually activated calibrations

A special feature of the RGC software is the "recalculation" option that enables the user to change an integration parameter and check the effect of this change without performing a new



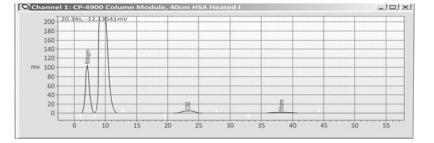
analysis. The EnCal 3000 simply recalculates the analysis results based on the raw data of a previously performed analysis. This is a time-saving option, whenever the operator needs to optimize the analysis. The RGC 3000 software can also be used to update the embedded software of the gas chromatograph, should any new software releases become available. This can be done locally or remotely, provided the EnCal 3000 is connected to a network, which can be accessed remotely. Because all analyzer parameters are available electronically, the remote control capabilities are much more valuable than with traditional gas chromatographs. The column head pressure and temperatures of the analytical components, for example, can be changed or checked remotely. The Modbus configuration of the EnCal 3000 is freely programmable. It canbe customized to the application and to the equipment communicating with the analyzer. Both the serial Modbus and the Modbus via TCP/IP can be tested using the WINDCS software tool.

Data communication

Communication with the EnCal 3000 can be established using the TCP/IP connection and two configurable (RS 232/485) Modbus ports. If a PC is connected running the RGC 3000 software package, this always uses the TCP/IP connection. This PC with the RGC 3000 software is the only user interface with the gas chromatograph. This means a separate control unit is not required to operate the instrument or to change any of the instrument's configurationparameters. The TCP/ IP connection offers a lot of communication possibilities, like networking capabilities. By using Modbus via TCP/IP, multiple instruments such as flow computers can be connected to the EnCal 3000.

API data storage

In today's natural gas market it is becoming increasingly important to have reliable energy measurement data concerning the gas transported through the pipeline. To secure the analysis data of the EnCal 3000 the analyzer is equipped with an internaldata storage of 35 days. This means that all analysis and calibrations performed during this period can be retrieved, even if all communication between the instrument and external devices such as flow computers has failed for a certain period of time. This data is stored in accordance with the API 21.1 standard and can be retrieved with a software tool called "History logger". Using this software tool the internally stored data can be retrieved, viewed, stored on a PC and printed out in configurable reports



Sampling

An important part of the entire measurement system is the sample retraction and sample transport. The gas that is retracted from the pipe-line must be a representative sample, condensation must be prevented and the pressure must, in most cases, be reduced from very high pressures down to 30 - 60psig. Depending on company or country regulations several systems can be used. The most economic system is a (retractable) sample probe with integrated pressure reduction.

The main advantage of these sample probes is that the pressure reduction is done inside the pipeline and the heat capacity of the gas in the pipe-line prevents the gas from condensation. The sample probe contains an integrated membrane, which separates any free liquids that might be present in the pipeline from the gas before it can enter the tubing leading to the EnCal 3000 analyzer. To prevent the gas from condensation during the transport to the EnCal 3000 it is recommended to provide heat tracing of the transport lines. Whether heat tracing is required and what capacities are needed depends largely on the dewpoint of the gas and the ambient temperatures.

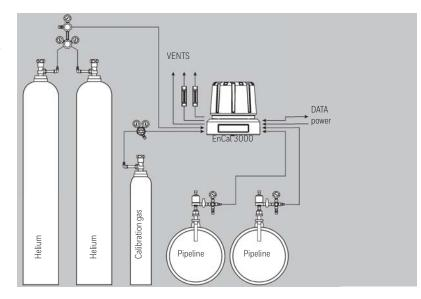
Calibration and carrier gas

The EnCal 3000 uses Helium as a carriergas. To make sure that an uninterrupted supply of Helium is guaranteed, the use of a Helium switch-over system is recommended. This is a pressure regulator to which two gas cylinders can be connected. The pressure of both bottles is reduced to the required value with a small pressure difference between the two reduced pressures. The bottle with the higher pressure is depleted first and once the pressure of this bottle is lower than the pressure of the second bottle, the supply is taken over by the second bottle enabling the user to replace the first bottle. To protect the analyzeragainst failure of the pressure regulator, the use of a safety relief valve at the outlet of the pressure regulator is recommended.

The calibration gas is a very important factor and determines the overall accuracy of the complete measurement system! After all, the EnCal 3000 can never be more accurate than the calibration gas it is calibrated with. The accuracy of the certificate is, of course, important but on top of this, there are several other issues to be considered, e.g. the optimum composition, the ambient temperatures of the gas cylinder and the possible condensation of the higher hydrocarbons in the calibration gas. Elster-Instromet can advise you on each of these subjects and we supply all required accessories, such as pressure regulators, bottle heaters and even complete cabinets or bottle stands for outdoor installations

Multi stream sampling

In an ideal situation, the EnCal 3000 is placed as close to the sample point as possible. However, in most situations, especially where two or more gases of differentmeter runs are to be sampled, there will be a certain distance to the sampling points. To make sure that the lag time between the various sample points and the analyzer is acceptable a fast loop system is required. The EnCal 3000 has a built in fast loop system.



This means that if the analyzer is running several streams in a sequence the next stream to be analysed will be flushed automatically with a flush rate of approx. 0.7 - 1.1 SCF/hr. This is sufficient to flush at least 330 ft of 1/8" sample line.

By installing two flow meters behind the EnCal 3000, the user can see both the normal gas sample flow and the sample bypass flow. Since the fast loop bypasses the moisture filter in the EnCal 3000, it does not negatively influence life time of the filter. The internal fast loop system of the EnCal 3000 saves substantial costs compared with individual fast loops per sample stream.

EnCal 3000 Technical data

TECHNICAL DATA	
ANALYTICAL HARDWARE	2 parallel isothermal GC modules with narrow-bore capillary column technology in combination with MEMS based analytical components
ANALYSIS OUTPUT	Full composition of natural gas up to $\rm C_{6+}$ or $\rm C_{9+}(option)^*$ Heating value, density, Wobbe index
GAS COMPOSITION RANGE	$ \begin{array}{llllllllllllllllllllllllllllllllllll$
PERFORMANCE	Repeatability < 0.005 % for all calculated properties Detection limit for C5: 5 ppm Analysis time: 3 min. for C6+ analysis, 5 min. for C9+ analysis
AMBIENT CONDITIONS	Temperature: -5 °F to +130 °F
DIMENSIONS	Base Ø 37 cm x height 37 cm (Ø 14" x height 14")
WEIGHT	< 66 lb
APPROVALS	ATEX II2G E Ex d IIB T4, KEMA 05ATEX2191 FM Class I, Div. 1 Group B,C and D (Pending) IP 66, Vibration and shock test in acc. with IEC 60068-2-31 and 64 EMC according to EN 61000-6-2 and EN 61000-6-4 PTB Metrological Certificate Reference No. PTB-3.31-4016861
POWER SUPPLY	24 VDC, 18 W nominal (50 W start-up peak) for non-heated version 24 VDC, 120 W nominal (170 W start-up peak) for heated version (ambient < 32 °F))
INTERFACES	Ethernet UTP 10 Base-T for ModBus TCP/IP and PC link (max. distance 330 ft Two RS 232/485 ports for ModBus RTU or ASCII (3 wire connection for both RS232 and 485)
ANALYZER	Complete stand-alone operation, including all calculations and generation of report formats, without need for operator intervention. Calculations in acc. with ISO 6976, GPA 2172, GOST 22667 or ASTM D3588
PC REQUIREMENTS	Windows 2000 or Windows XP professional edition (Service Pack 1 or higher) 1000 MHz processor, 512 MB RAM, CD-rom player, free Ethernet port.
DATA LOGGING	History Log: local storage of last 35 days of all analytical data (analysis, events, alarms, averages, last chromatogram, calibration data) in accordance with API Report 21.1 All data can be made available in XML format.
SAMPLE GAS INLETS	Input pressure range 30 - 60 psig, sample gas must be free from particles and liquid, temperature < 1.30 °F. Double block and bleed stream selection for up to 5 streams and 1 calibration gas. Integrated fast loop system with bypass flow of 0.7-1.1 scf/hr. (software selectable)
HELIUM	Quality N5.0, supply pressure 80 \pm 7 psig, , consumption \pm 1.0 scf/hr Pressure regulator should contain a safety relief set at 95 psig
CALIBRATION GAS	Supply pressure 30-60 psig Consumption ± 1.2 scf/day (at atm. pressure) Composition depending on application

* Detailed analysis up to n-C_8 (C_{6+}) respectively n-C_9 (C_{9+}) including all isomers and other hydrocarbons, no backflush

For more information

To learn more about Honeywell Elster's Gas Solutions, visit www.honeywellprocess.com or contact your Honeywell account manager.

Honeywell Process Solutions

Germany Elster GmbH Steinern Str. 19-21 55252 Mainz-Kastel T +49 6134 605 0 F +49 6134 605 223 www.elster-instromet.com info@elster-instromet.com

Belgium Elster NV/SA Rijkmakerlaan 9 2910 Essen T +32 3 670 0700 F +32 3 667 6940 www.elster-instromet.com sales@elster-instromet.com

USA

Honeywell Process Solutions Honeywell 1250 West Sam Houston Parkway South Houston, TX 77042 www.honeywellprocess.com

Singapore

Elster-Instromet Sdn. Bhd. (Singapore Branch) 29 Tai Seng Avenue #06-05A Natural Cool Lifestyle Hub Singapore 534119 T +65 6247 7728 F +65 6848 9003 sales@elster-instromet.com.sg

Elster® is a registered trademark of Elster GmbH. BR-16-28-US | 06/16 ©2016 Honeywell International Inc.

Honeywell